



The information contained herein has been prepared by Türk Telekomünikasyon A.Ş. (the Company) in connection with the operations of Türk Telekom Group companies. The opinions presented herein are based on general information gathered at the time of writing and are subject to change without notice.

The Company relies on the information gathered from the reliable sources however does not guarantee completeness and accuracy of such information.

These materials contain statements about future events and expectations that are forward-looking statements. Any statement in these materials that is not a statement of historical fact is a forward-looking statement that involves known and unknown risks, uncertainties and other factors which may cause our actual results, performance or achievements to be materially different from any future results, performance or achievements expressed or implied by such forward-looking statements. Except to the extent required by law, we assume no obligations to update the forward-looking statements contained herein to reflect actual results, changes in assumptions or changes in factors affecting these statements.

This presentation does not constitute an offer or invitation to sell, or any solicitation of any offer to subscribe for or purchase any securities and nothing contained herein shall form the basis of any contract or commitment whatsoever. No reliance may be placed for any purposes whatsoever on the information contained in this present or employees nor any other person accepts any liability whatsoever for any loss howsoever arising from any use of this presentation or its contents or otherwise arising in connection therewith.

The PSTN services and wholesale broadband services are provided by Türk Telekomünikasyon A.Ş., the retail internet services are provided by TTNET A.Ş. the mobile services - are provided by Avea İletişim Hizmetleri A.Ş.

Türk Telekom® brand used in this presentation is the joint brand of Turk Telekom Group of companies. All group companies's legal entities remain intact.

There may be differences between the data provided in this presentation and ICTA's market reports. These discrepancies are due differences in basis of financial reporting (standalone vs. consolidated) and differences in ARPU calculation methodologies.

Note: EBITDA is a non-GAAP financial measure. In this presentation, EBITDA represents revenue less cost of sales and other operating expenses plus other operating income/(expense) plus income/(expense) from investing activities but excluding financial income/(expense) presented in other operating income/(expense) (i.e., foreign exchange gain/(loss), interest income/(expense) and discount income/(expense) on receivables and payables excluding financial borrowings), depreciation, amortization and impairment, income on unconsolidated subsidiaries and minority interest.





network management

Türk Telekom

Unified Brand




Joint customer database*



Integrated distribution channels (one-stop shop)

LTE Launch Highlights



Strong Start to the Year


Robust net add performance in all segments, record quarterly net adds in Home TV



Broadband

197K in Q1 '16

587K in the last 12M



Mobile

461K in Q1 '16

1.1mn in the last 12M



Home TV

83K

in Q1 '16

186K

in the last 12M

Financial Performance

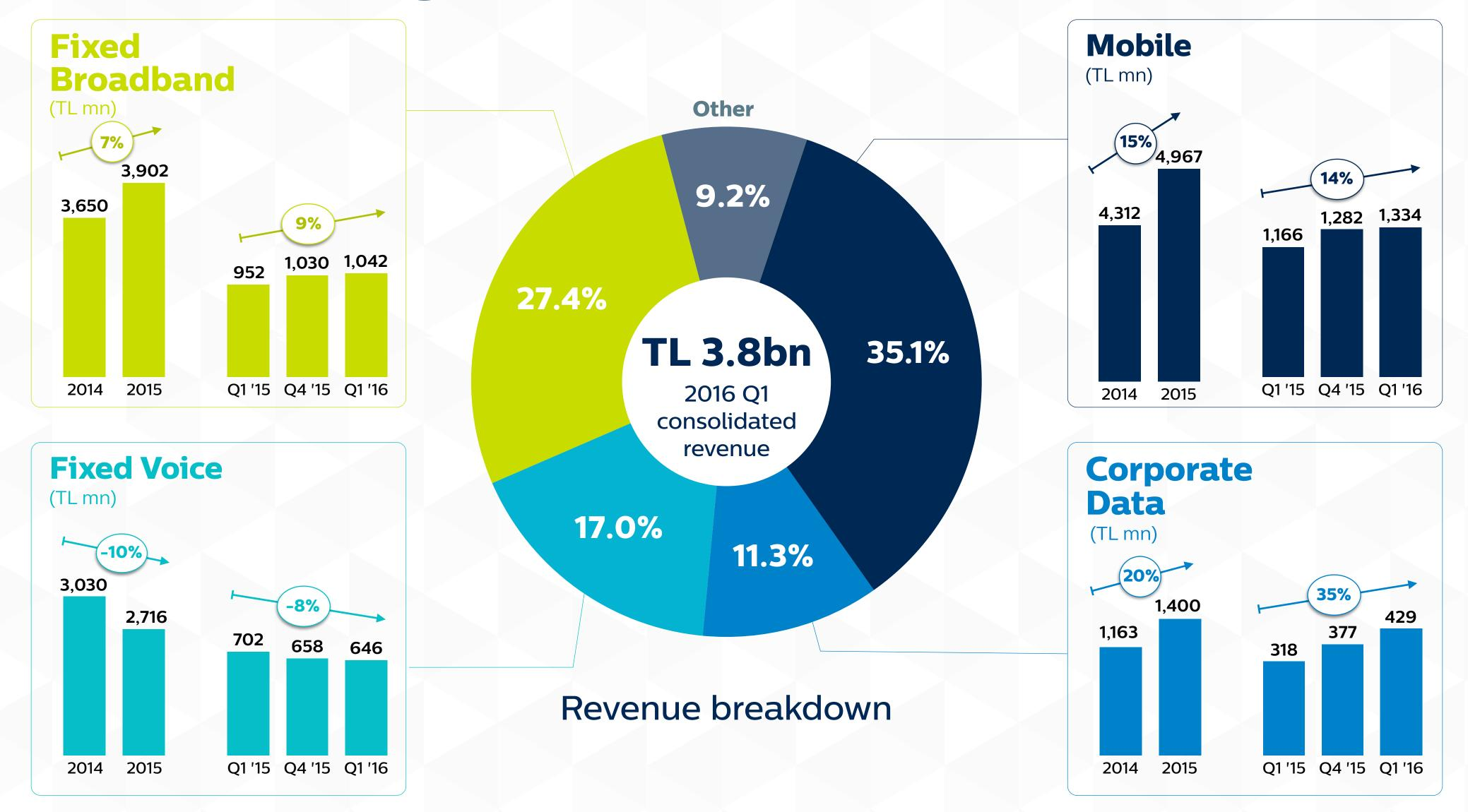
TL mn	2015 Q1	2015 Q4	2016 Q1	Growth (QoQ)	Growth (YoY)
Revenue	3,434	3,867	3,801	-2%	11%
Revenue (exc.construction adjustment) ¹	3,395	3,706	3,761	2%	11%
EBITDA ²	1,329	1,416	1,262	-11%	-5%
EBITDA Margin	38.7%	36.6%	33.2%		
Net Income ²	27	1,039	408	-61%	1,430%
CAPEX ³	313	1,156	708	-39%	126%

⁽¹⁾ Construction accounting adjustment is a non-operational revenue line booked in conjunction with upgrades to fixed line infrastructure, such as the upgrade from copper to fiber based network.

⁽²⁾ Türk Telekom Group Companies reached an agreement with Turkcell Group Companies to resolve court cases, executive proceedings and disputes with a Settlement Protocol. Turkcell agreed to pay TL 225mn (excl. VAT, and SCT and inc. interest, and all dues associated with the protocol). Turkcell settlement had a positive impact of TL 267mn on 2015 Q4 net income and TL 146mn on 2015 Q4 EBITDA.

⁽³⁾ Excluding license fees for 2015 Q4

Focused on High Growth Areas



Strongest Position in Multiplay Offers

Key building blocks of customer proposition

	Türk Telekom		Vodafone
Broadband	 98% fixed broadband coverage Nationwide fiber availability Best in class customer service Widest variety of value added services 	 Fiber infrastructure in 15 out of 81 cities Wholesale customer of Türk Telekom 	 Wholesale customer of Türk Telekom
Mobile	 900MHz disadvantage eliminated after spectrum auction Only operator with spectrum market share higher than subscriber market share Nationwide fiber network and optimum spectrum to enable best LTE experience 	Incumbent mobile operator	Number two mobile operator
Pay TV	 Exclusive premium sports content Nationwide coverage through IPTV and satellite Rich content library 	No satellite platformNo exclusive premium contentLimited access	No Home TV
Fixed Voice	 Nationwide fixed voice services Additional benefits (data packages, home insurance and other 3rd party benefits) VOIP available 	Wholesale customer of Türk TelekomVOIP available	Wholesale customer of Türk TelekomVOIP available

The Most Diversified Product Portfolio

Unique position in convergence

Robust ARPU Generation

Q1 '16 ARPU

Mobile

Broadband

Pay TV Home

Fixed Voice

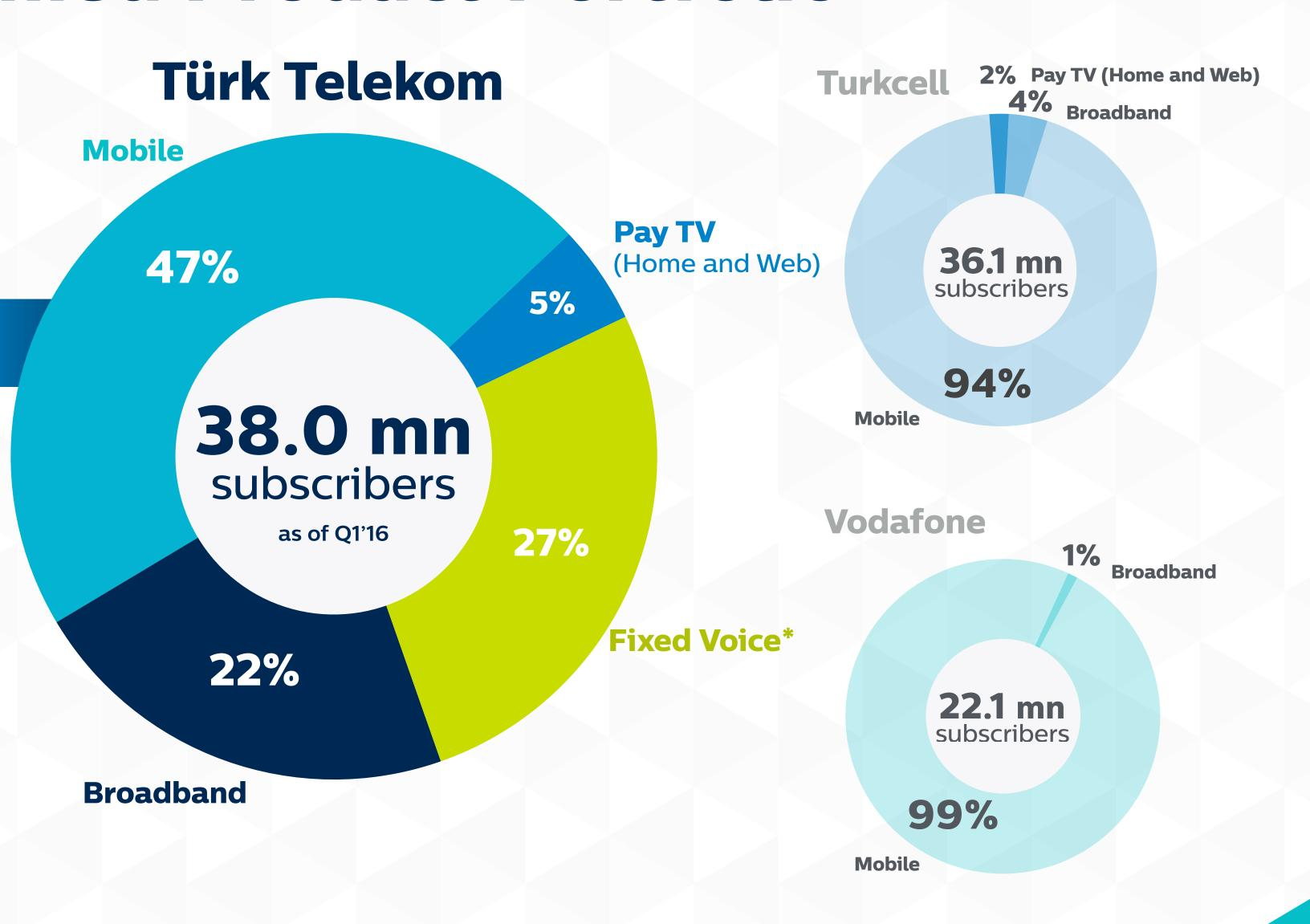
Türk Telekom

ile TL 24.0

TL 42.5

TL 20.4

TL 21.1



Fixed Broadband Performance

ARPU & Subscribers

ARPU (TL) ■ Subscribers (mn)



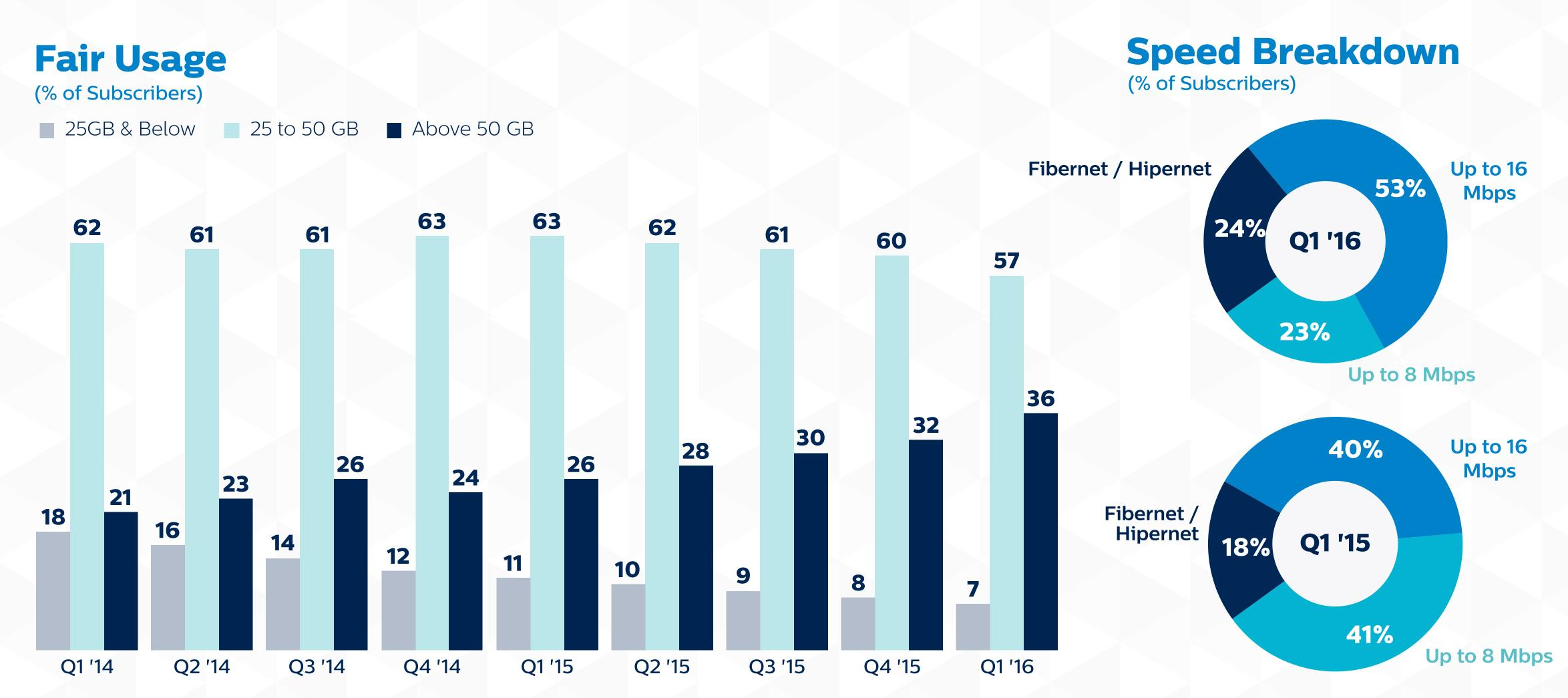
Fiber Subscribers

(thousand)



FTTH/B & FTTC tariffs have same prices for a given speed/quota

Upselling Dynamics in Fixed Broadband



Nationwide Fiber

Türk Telekom Fiber Network



Fiber Homepass

(mn)





Superonline Fiber Network



Based on Turkcell's own publications as of Q4 '15

Fiber Subscribers

(thousand)



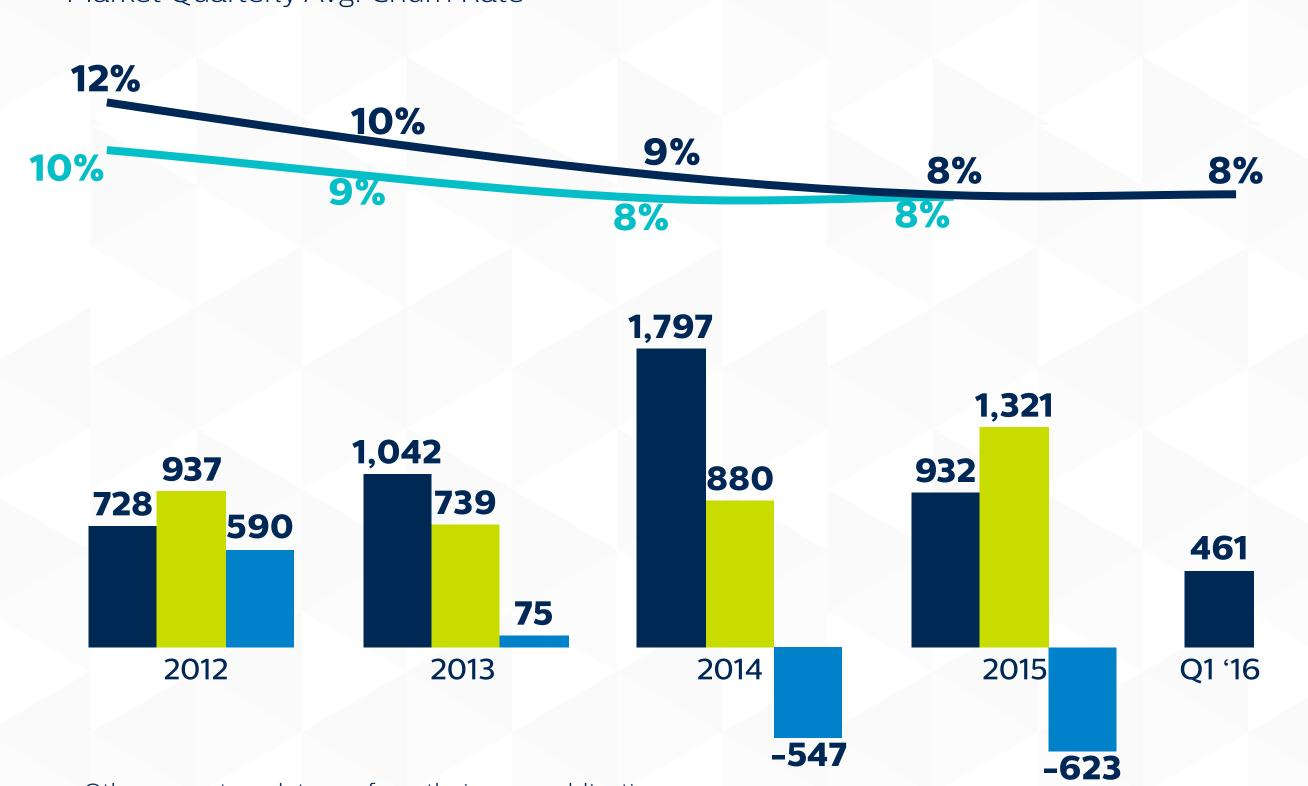
Mobile Performance

Growing ARPU & Subscribers Blended ARPU (TL) Postpaid (mn) Prepaid (mn) Q1 ARPU 23.5 **TL 24.0** 22.3 **17.7** 17.3 16.3 14.5 13.5 8.9 8.7 7.8 6.5 6.0 net additions 8.8 8.5 8.5 8.0 7.5 Q1 '16 2012 2013 2014 2015

Lower Churn Rate & Strong Subscriber Net Addition



Türk Telekom Quarterly Avg. Churn RateMarket Quarterly Avg. Churn Rate

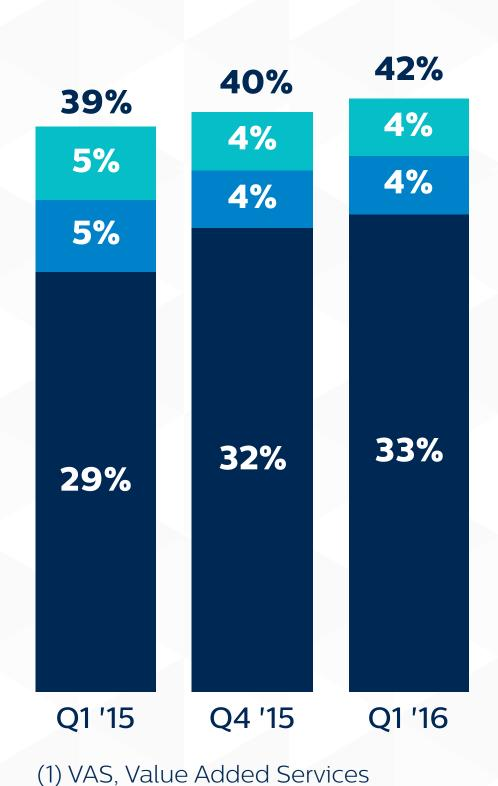


Monetizing Data

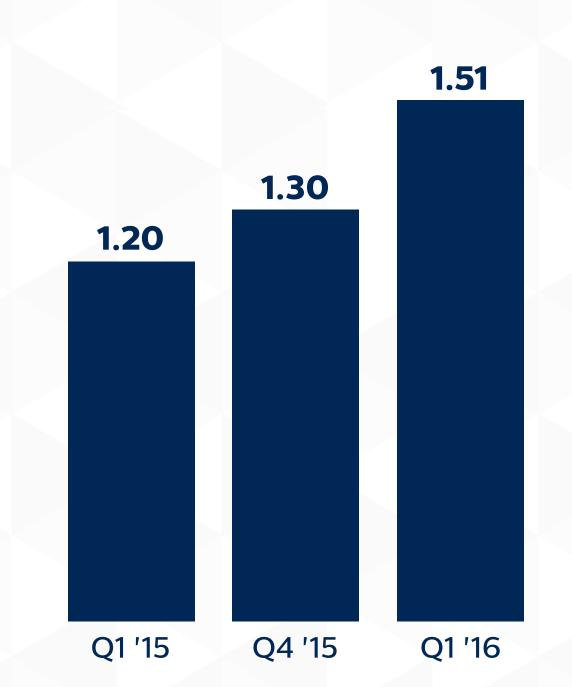
Data Revenue

(Service revenue shares)

■ Mobile Data ■ VAS¹ ■ SMS

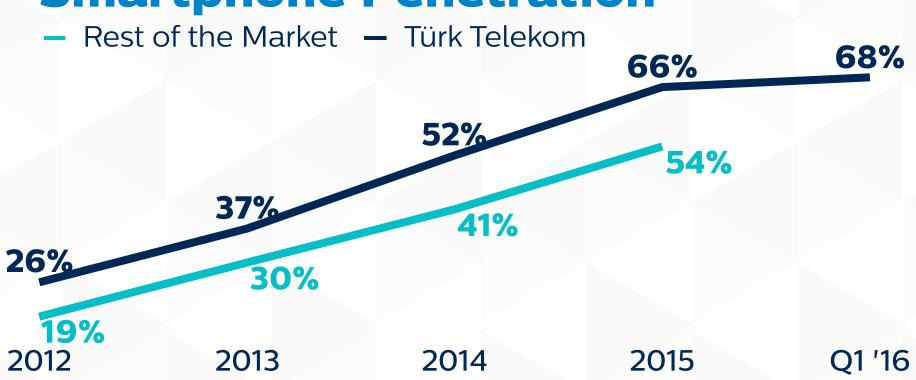


Avg. Monthly Mobile Data Usage (GB per subscribers1)



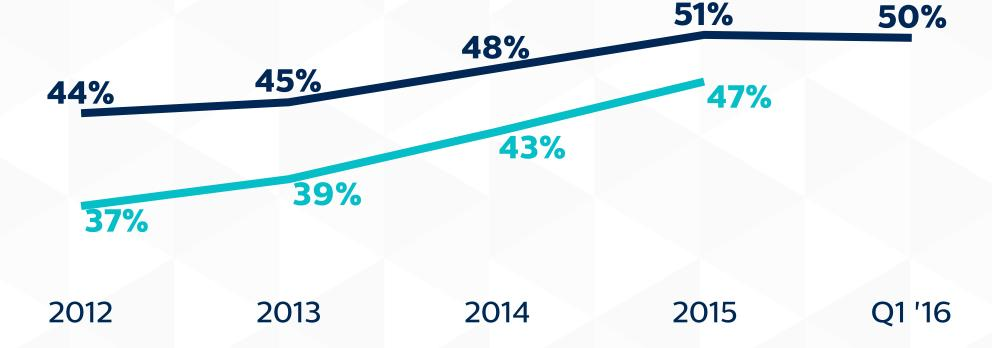
(1) Türk Telekom smartphone subscribers





Postpaid Ratio

Rest of the Market
Türk Telekom

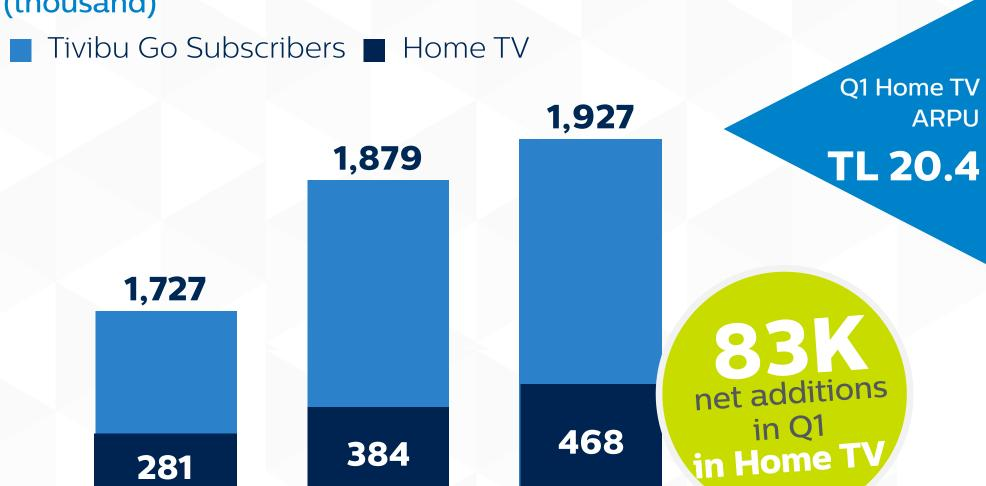


TV Performance

Subscribers

Q1 '15

(thousand)



Q1 '16

	Number of Channels	Number of Archives	Price* (TL)	Price** (TL)
Cinema Package	194	5000+	19	29
Super Package	216	5250+	39	49

Q4 '15





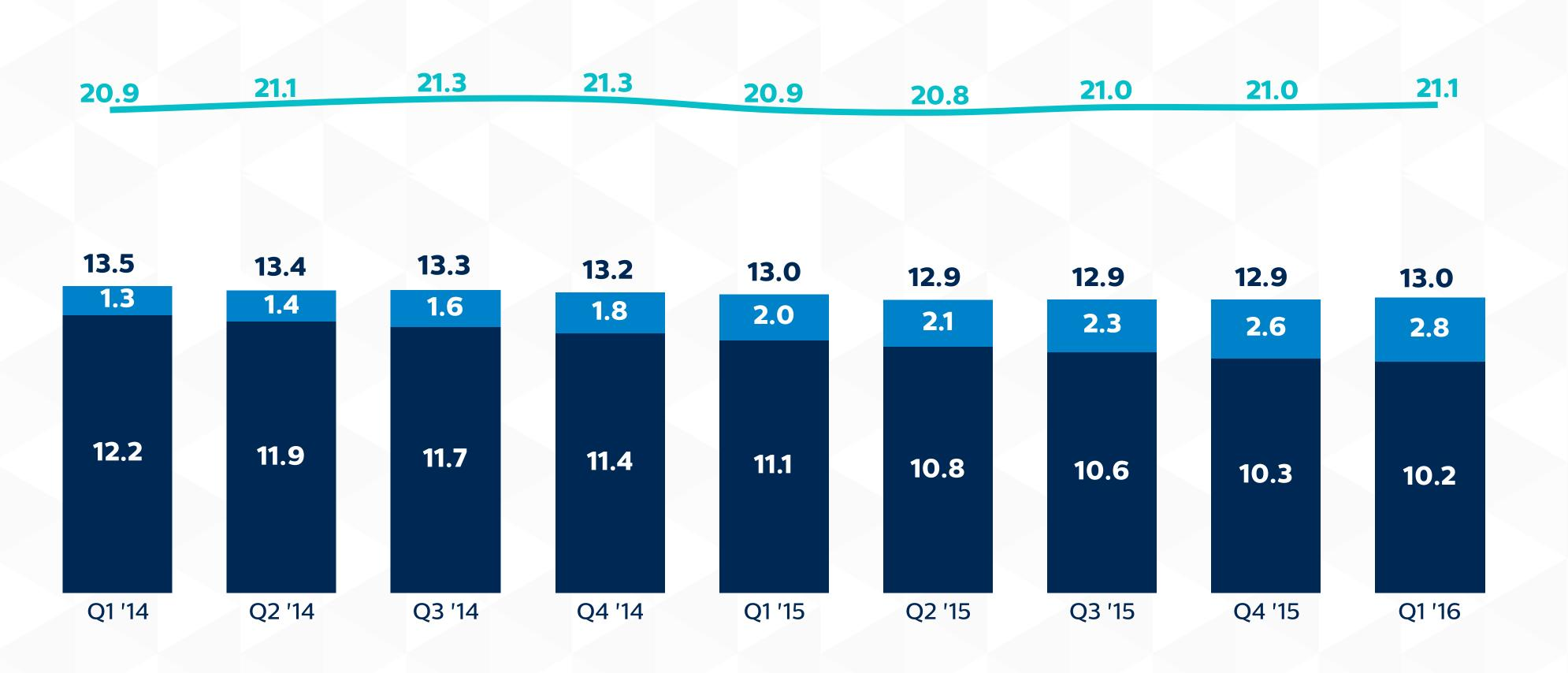


^{* 24} months contracted prices | ** 12 months contracted prices

Fixed Voice

Access Lines and ARPU

■ Fixed Voice (mn) ■ Naked Broadband (mn) − Fixed Voice ARPU (TL)



Corporate Data

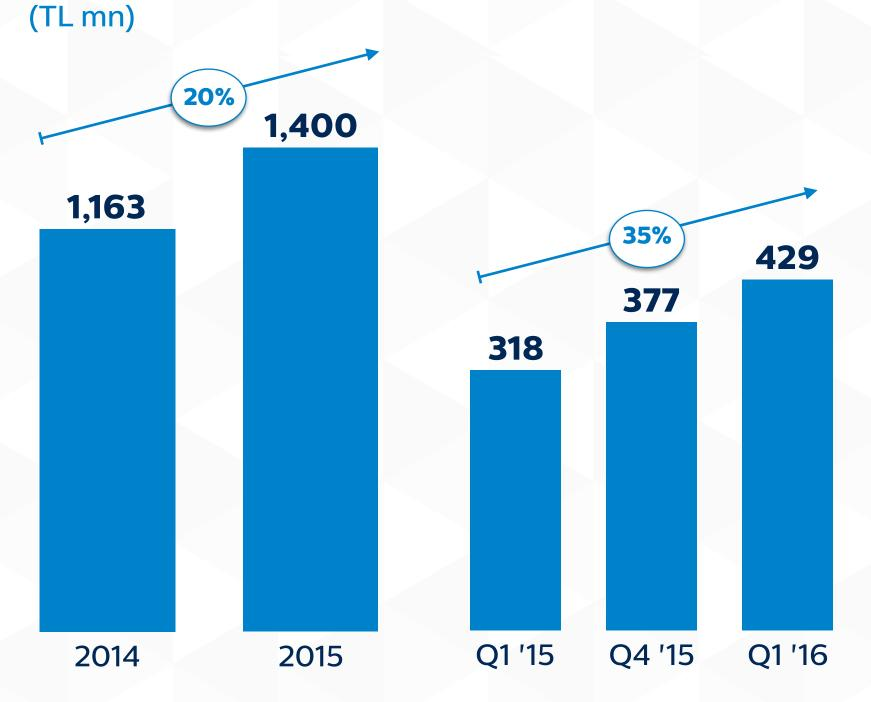
- 11% of our total revenues are generated by corporate data business in Q1 '16
- Corporate data revenues is mainly driven by metroethernet revenues

G F

Cloud Services

Türk Telekom, a member of Cloud Security Alliance, offers various options under Cloud Services such as BuluTT Göz, BuluTT Konferans, BuluTT Ölçüm, BuluTT Akademi, BuluTT Radyoloji, BuluTT e-posta

Revenues





Metroethernet

It is a flexible, cost-efficient technology scalable between 5Mbps and 1Gbps, which allows all kinds of data flow

TT VPN

TT VPN provides fast and safe connection end to end, from multiple points to multiple points. With TT VPN, customer's offices all around Turkey can be united while fast and safe data transfer via virtual network is enabled

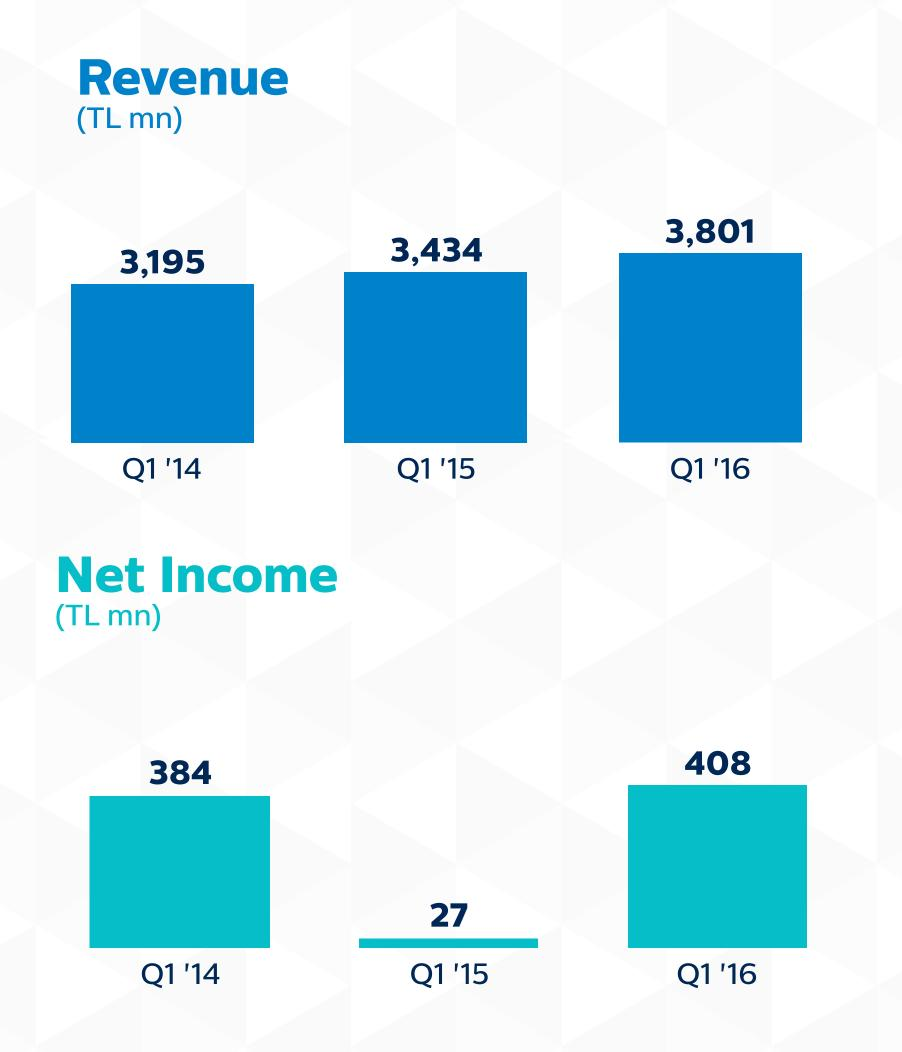


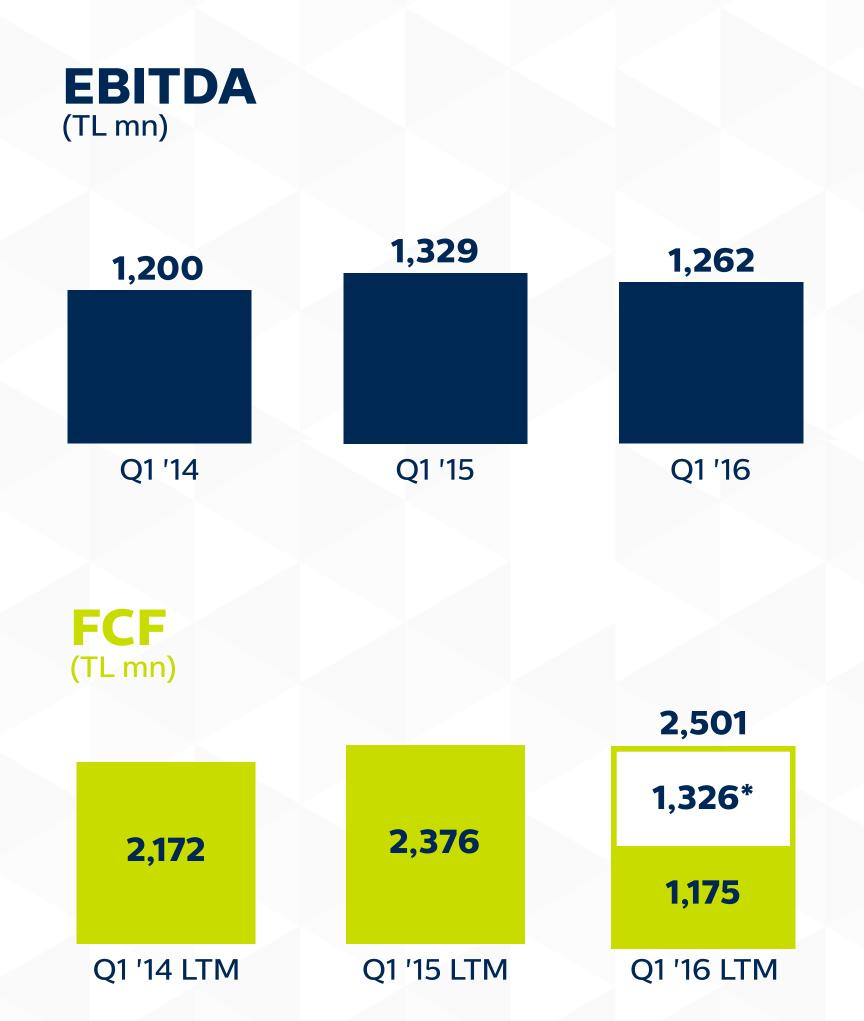
Leased Line

It is a data line uniquely reserved for customer's usage, which performs the constant and continuous data transfer on the physical layer from point to point between two ends



Financial Performance



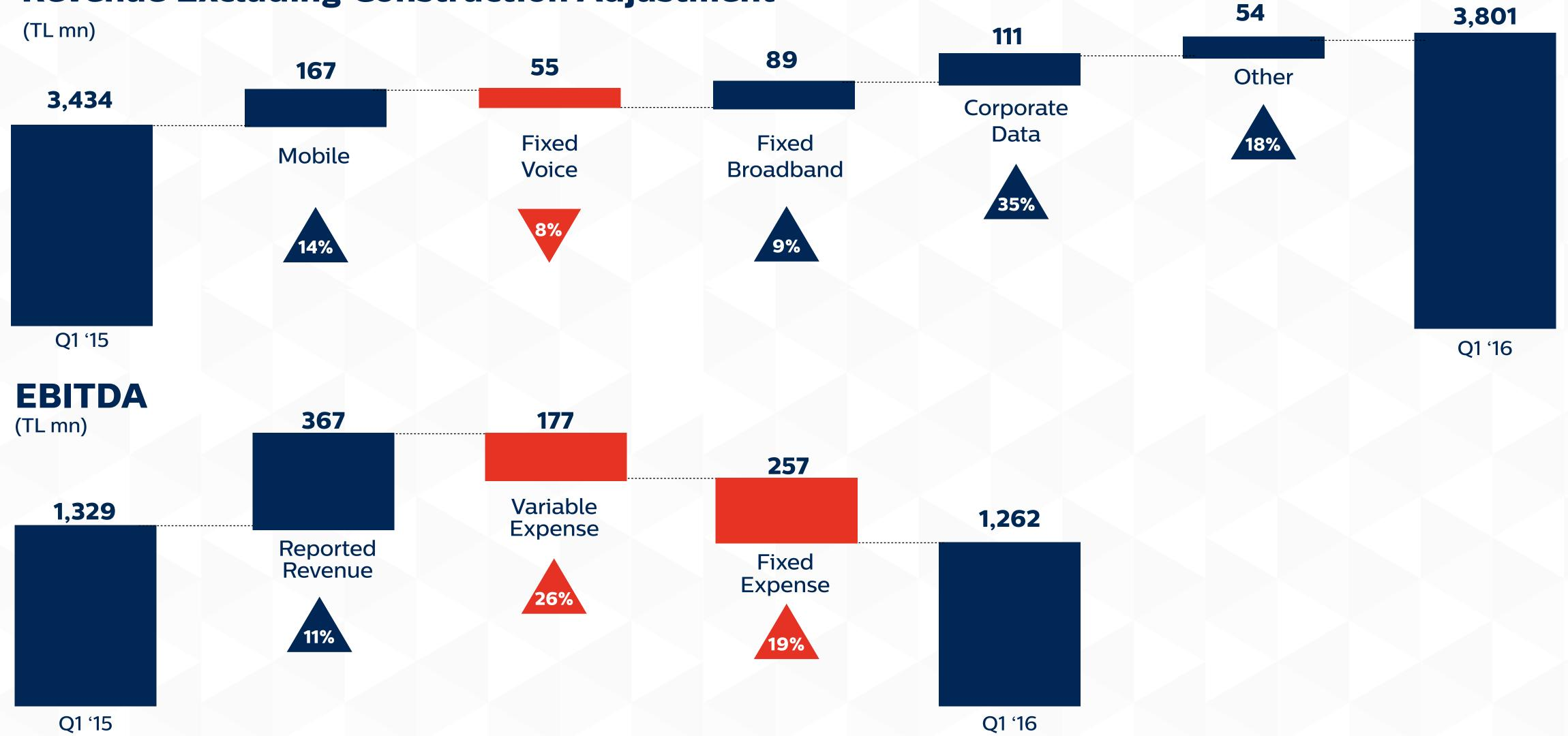


^{*}Licence fee payment: Includes 1st installment & VAT Payment

The reclassification is applied retrospectively from Q1'14 and accordingly, reflects to Q1'15 LTM and Q1'16 LTM figures above.

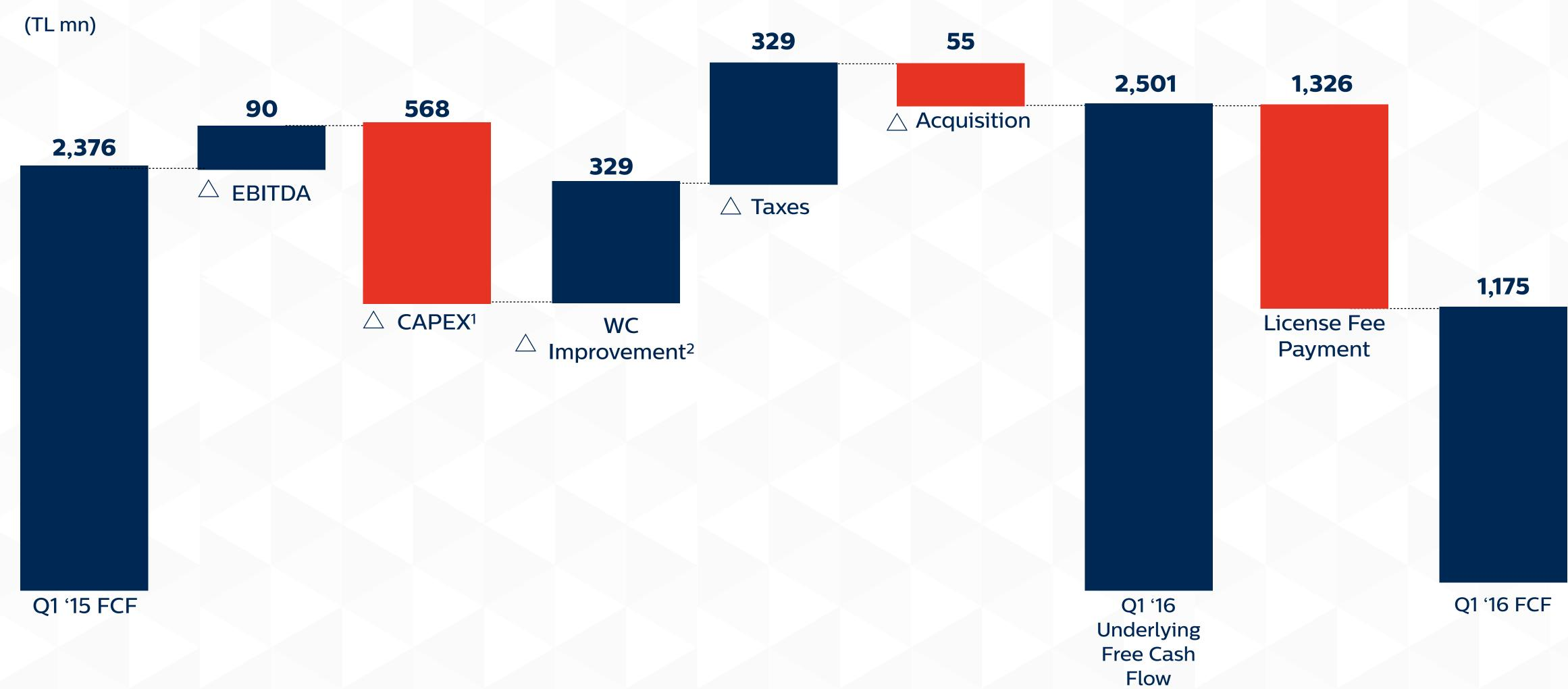
Financial Performance

Revenue Excluding Construction Adjustment



Strong Free Cash Flow Generation

LTM FCF Development



⁽¹⁾ Excludes license fee

⁽²⁾ Excludes restricted cash change & license fee related VAT payment

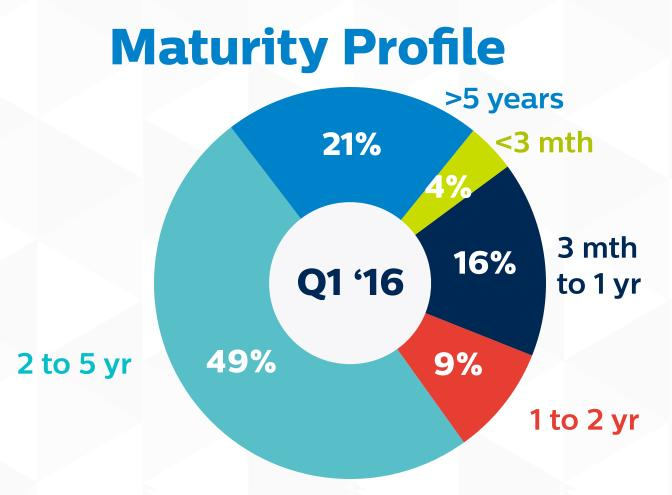
Debt Profile

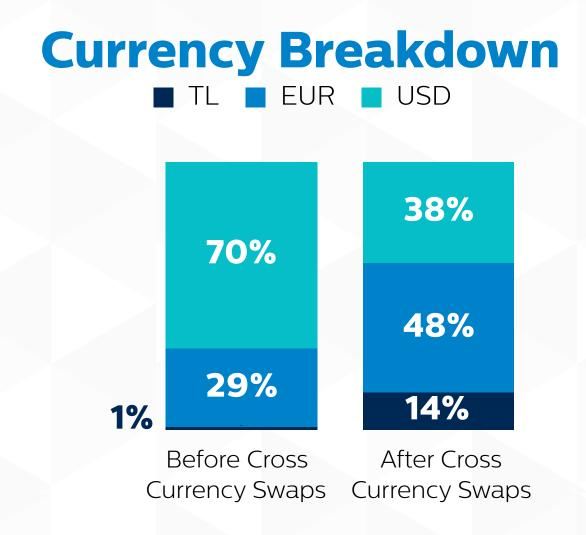
Net Debt

Net Debt (TL bn)Net Debt/EBITDA

1.43 1.45 1.34 1.26 1.34 1.61 1.79 1.68 1.68

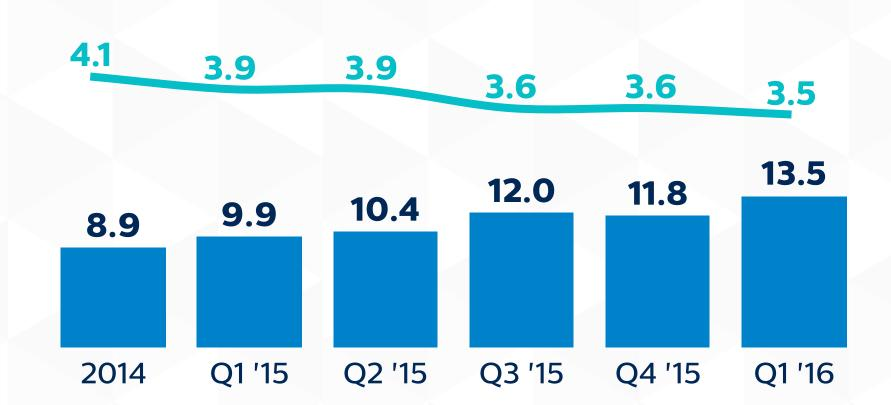




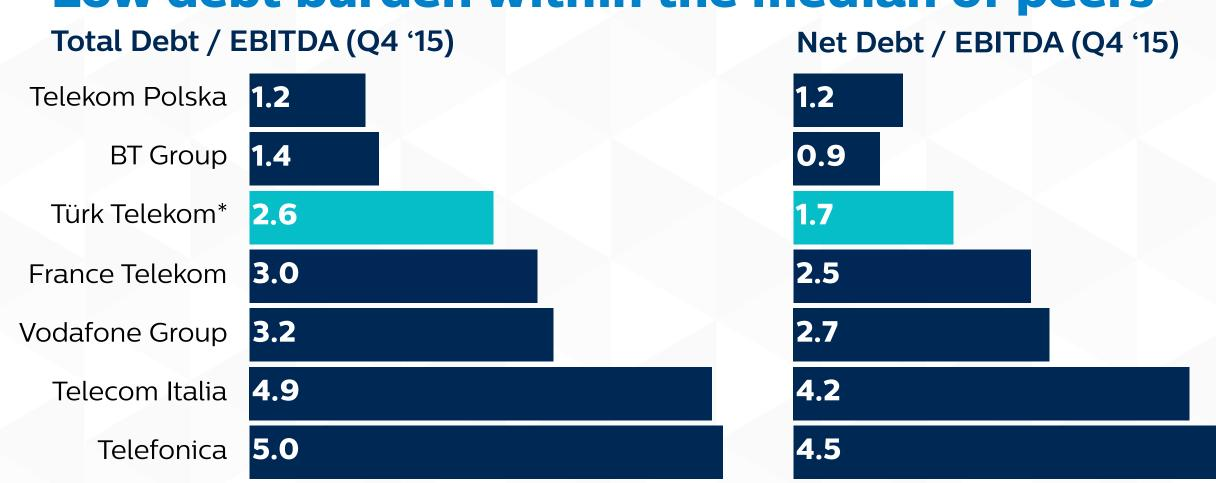


Average Maturity of Debt

■ Total Debt (TL bn) — Average Maturity of Debt (years)



Low debt burden within the median of peers



Guidance

TL mn

Revenue (exc.construction adjustment)		13,243	14,190
EBITDA	5,047	5,334	
CAPEX2	2,146	2,930	



7% to 9% growth

TL 5.5 to 5.7bn

~TL 3.2bn

⁽¹⁾ Construction accounting adjustment is a non-operational revenue line booked in conjunction with upgrades to our fixed line infrastructure, such as the upgrade from copper to fiber based network.

⁽²⁾ Excluding license fees



Summary Income Statement

(TL mn)	Q1 '15	Q4 '15	Q1 '16	YoY Change	QoQ Change
Revenues	3,434	3,867	3,801	10.7%	-1.7%
EBITDA	1,329	1,416	1,262	-5.1%	-10.9%
Margin	38.7%	36.6%	33.2%		
Operating Profit	805	801	604	-25.0%	-24.6%
Margin	23.4%	20.7%	15.9%		
Financial Income/(Expense)	(737)	470	(30)	-95.9%	n.m.
FX & Hedging Gain/(Loss)	(714)	469	76	n.m.	-83.7%
Interest Income/(Expense)	7	72	(75)	n.m.	n.m.
Other Financial Income/(Expense)	(31)	(71)	(31)	2.4%	-55.8%
Tax Expense	(63)	(232)	(166)	163.0%	-28.6%
Net Income	27	1,039	408	1,429.9%	-60.8%
Margin	0.8%	26.9%	10.7%		

Summary Balance Sheet

(TL mn)	31.03.2015	31.12.2015	31.03.2016
Total Assets	20,673	25,774	27,840
Intangible Assets ¹	4,720	8,262	8,064
Tangible Assets ²	8,058	8,565	8,752
Other Assets ³	4,888	6,109	6,383
Cash and Equivalents	3,008	2,838	4,640
Total Equities and Liabilities	20,673	25,774	27,840
Share Capital	3,260	3,260	3,260
Reserves, Retained Earnings and Other Equity Items	1,136	1,733	2,041
Interest Bearing Liabilities ⁴	9,967	11,803	13,484
Provisions for Employee Termination Benefits	572	635	579
Other Liabilities ^{5 6}	5,737	8,342	8,476

⁽¹⁾ Intangible assets excluding goodwill

⁽²⁾ Tangible assets include property, plant and equipment and investment property

⁽³⁾ Major items within other assets are trade receivables, prepaid expenses, other current assets and deferred tax asset

⁽⁴⁾ Includes short-term and long-term borrowing and short-term and long-term obligations under finance leases

⁽⁵⁾ Major items within other liabilities are deferred tax liability, trade payables, provisions, income tax payable, employee benefit obligations, deferred revenue, other current liabilities, and minority put option liability

⁽⁶⁾ As of Q3 '15 minority put option liability was terminated due to acquisition of minority shares of Avea

