

The information contained herein has been prepared by Türk Telekomünikasyon A.Ş. (the "Company") in connection with the operations of Türk Telekom Group companies. The opinions presented herein are based on general information gathered at the time of writing and are subject to change without notice. This presentation or any information contained herein cannot be used without the written consent of the Company. The information provided by the Company is collected from sources believed to be reliable, but the accuracy and completeness of this information are not guaranteed.

This presentation contains statements about future events and expectations. Any statement in this presentation which is not related to a historical fact, is a forward-looking statement that involves known and unknown risks, uncertainties and other factors which may cause the Company's actual results, performance or achievements to be materially different from any future results, performance or achievements expressed or implied by such forward-looking statements. Except to the extent required by law, the Company takes no responsibilities to update the forward-looking statements contained herein, for the purpose of reflecting actual results or changes in assumptions or in factors affecting the statements. This presentation does not constitute an offer or invitation to sell, or any solicitation of any offer to subscribe for or purchase any securities and nothing contained herein shall form the basis of any contract or commitment whatsoever. Investors, who invest or wish to invest in any instruments of the Company, shall take such investment decision according to separate research, analysis and evaluation process carried by themselves or their advisors. For any purpose whatsoever, the information contained in this presentation shall not be presumed as complete, accurate or fair. The information contained in this presentation may be required to be confirmed, completed and amended. Therefore, no declaration or commitment has been given or implied on the name of the Company or its shareholders, directors, employers or other third persons depending on the authenticity, completeness and accuracy of the information.

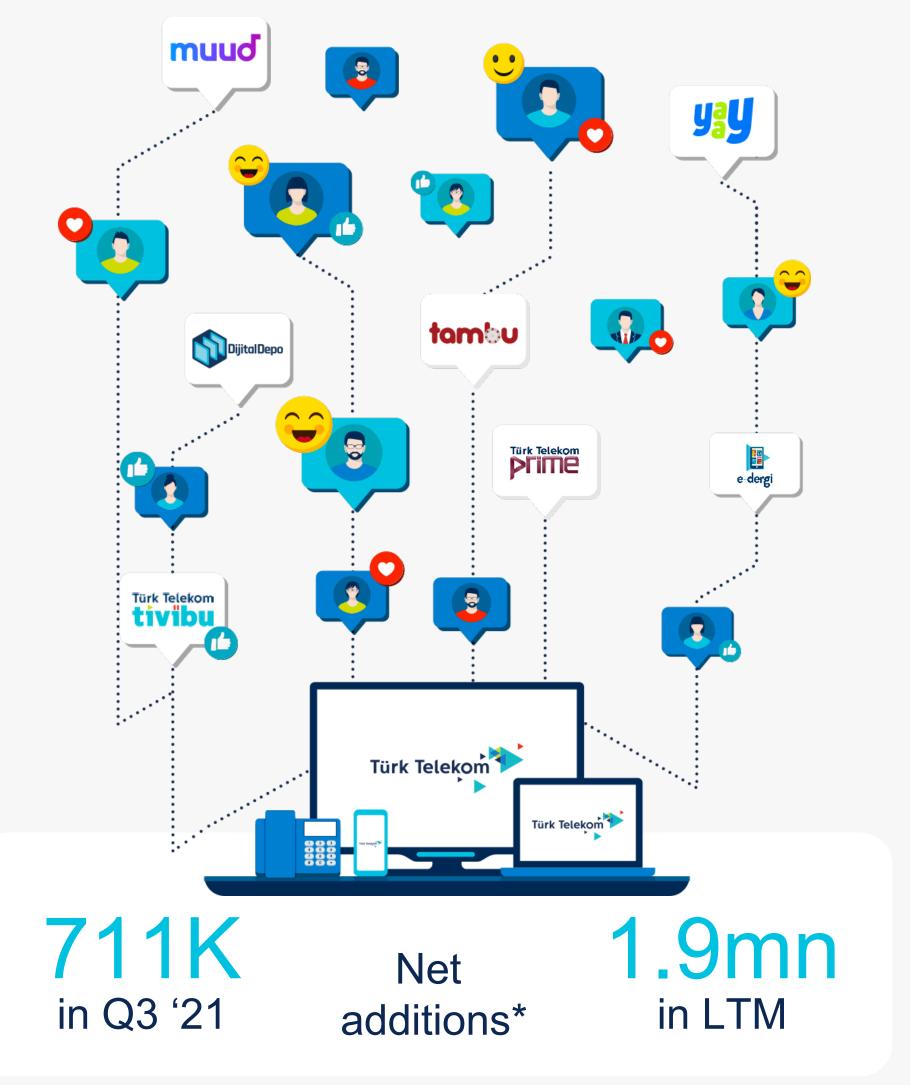
Neither the Company nor any of its shareholders, directors or employees nor any other person accepts any liability whatsoever for any loss howsoever arising from any use of this presentation or its contents or otherwise arising in connection therewith. The PSTN services and wholesale broadband services are provided by Türk Telekomünikasyon A.Ş., the retail internet services are provided by TTNET A.Ş. and the mobile services are provided by TMET A.Ş. and the mobile services are provided by TT Mobil İletişim Hizmetleri A.Ş. Türk Telekom® brand used in this presentation is the joint brand of Turk Telekom Group companies. Legal entities of all group companies remain intact. There may be differences between the data provided in this presentation and ICTA's market reports. These discrepancies are due differences in basis of financial reporting (standalone vs. consolidated) and differences in ARPU calculation methodologies.

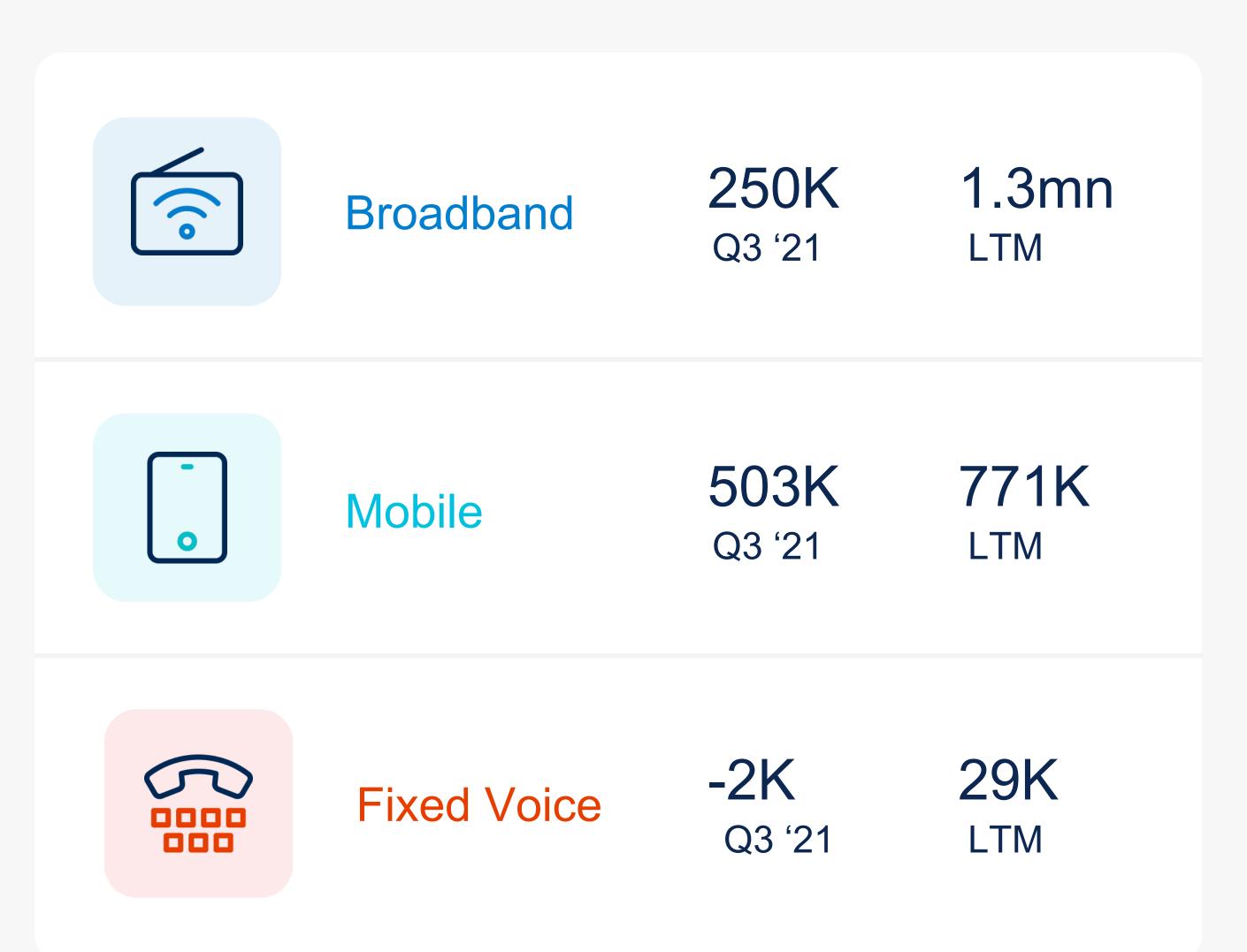
Note: EBITDA is a non-GAAP financial measure. The EBITDA definition used in this investor presentation includes revenues, cost of sales, marketing, sales and distribution expenses, general administrative expenses, research and development expenses and other operating income/(expense), and income/(expense) from investing activities, but excludes depreciation, amortization and impairment expenses, financial income/(expenses) presented in other operating income/(expenses) (i.e. FX gain/(loss), interest and rediscount income/(expense) on current accounts excluding bank borrowings)



51.4mn subscribers

Net Adds






*Includes Tivibu



2021 Q3 Highlights



Total Subscribers

51.4 mn Up 4% YoY



Net Income

TL 2.0 bn **Up 374% YoY**

Revenue

TL 8.6 bn **Up 17% YoY**



Free Cash Flow

TL 2.5 bn Up 37% YoY



EBITDA

TL 4.3 bn Up 23% YoY



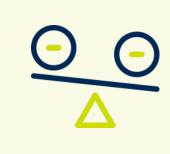
CAPEX

TL 1.7 bn Down 9% YoY



EBITDA Margin

49.6% Up 240bps YoY

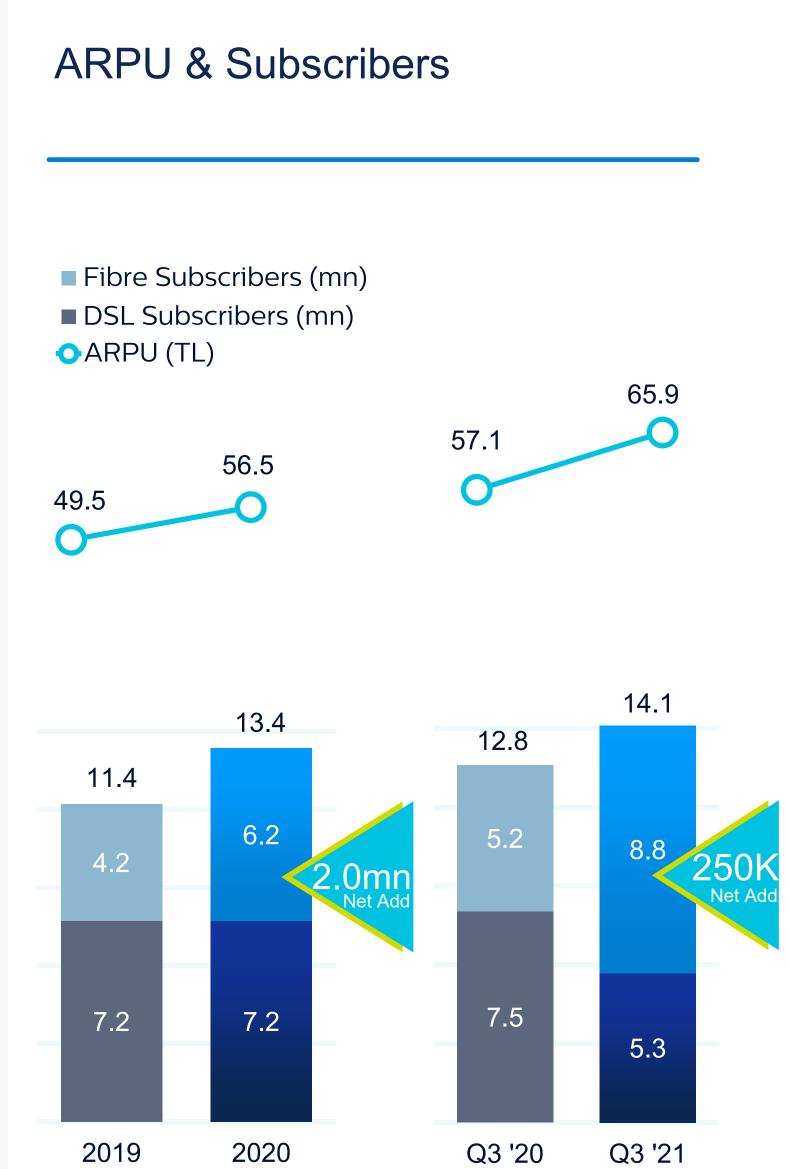


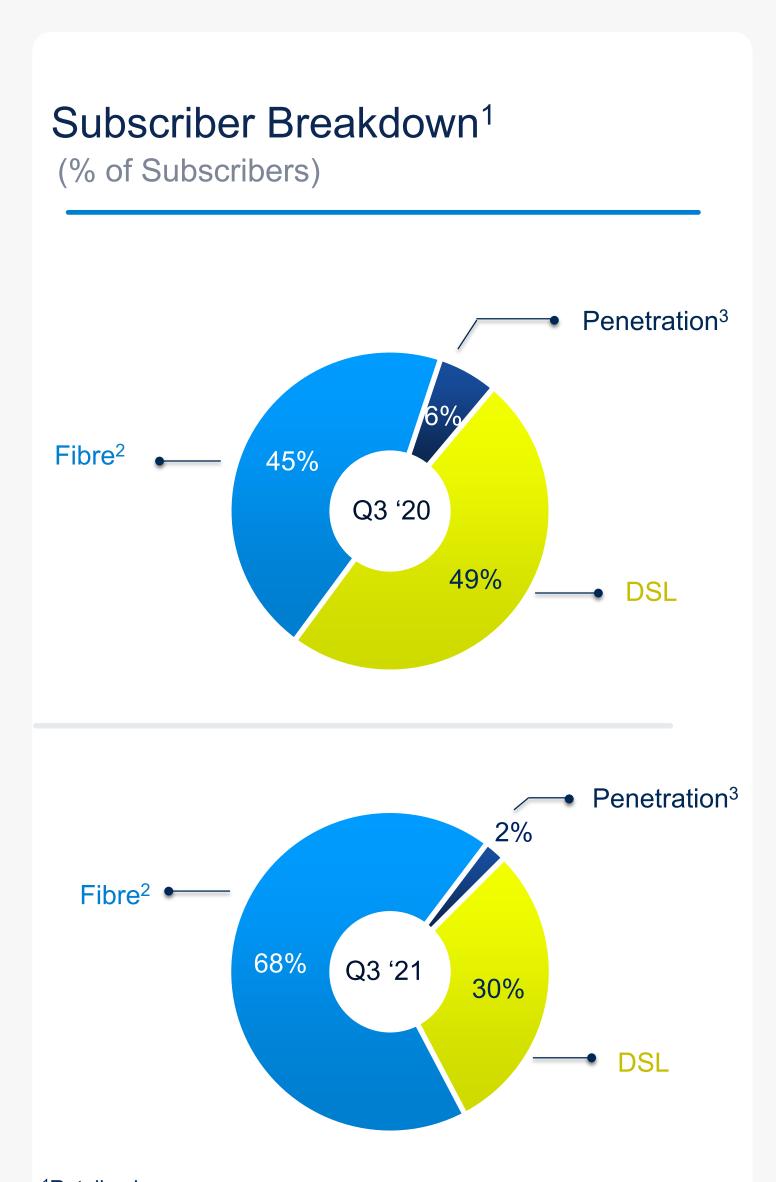
Net Leverage

0.96xQ3 '20 1.35x







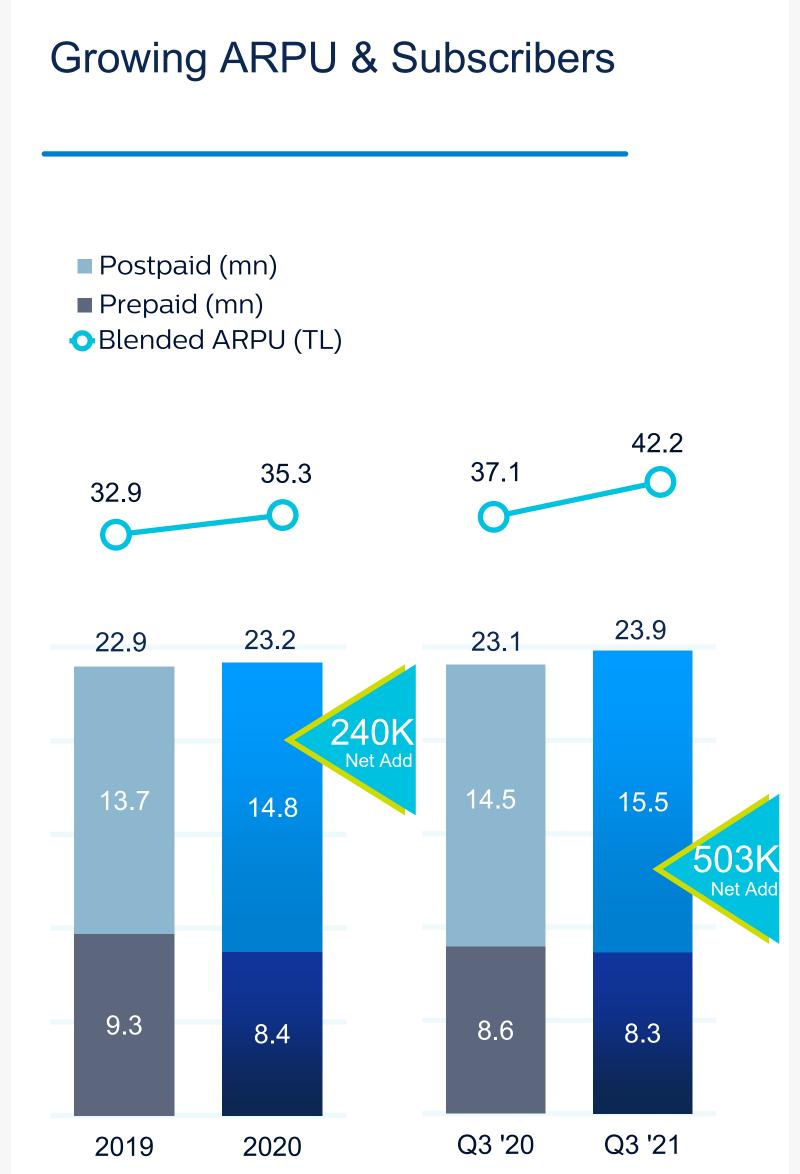


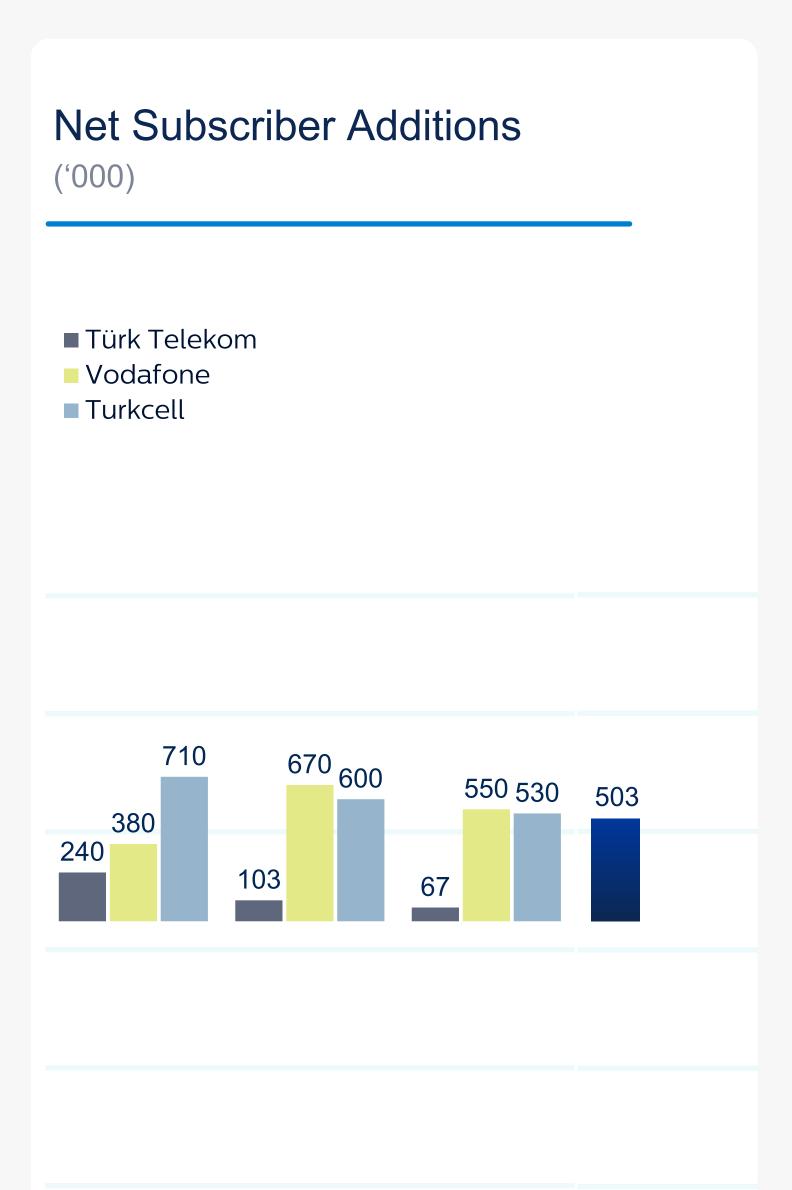
²Fibre subscribers include FTTH/B & FTTC subscribers

³Customers acquired through penetration campaigns









Source: ICTA, Türk Telekom

2020

Q1 '21

Q2 '21

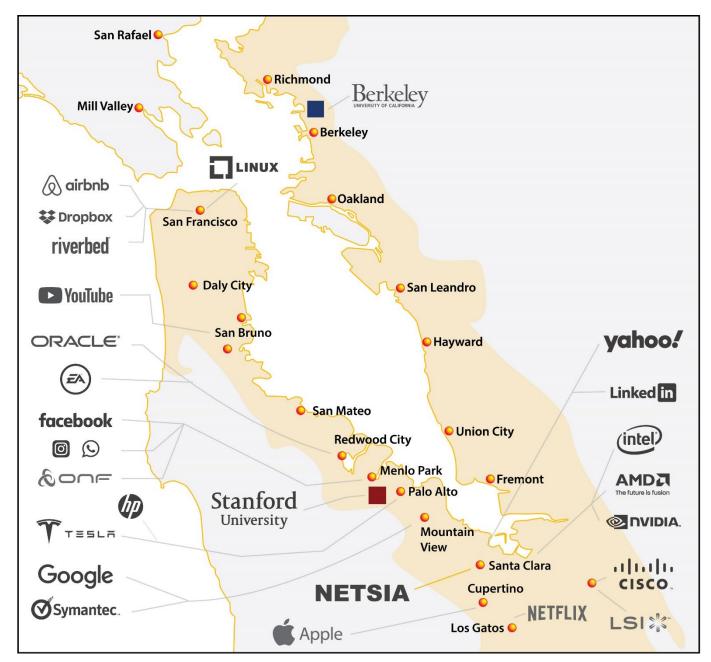


Q3 '21

Next generation network solutions: Netsia



56 patents in 5G and next generation technologies



Strategic position in Silicon Valley

- The world's largest tech arena
- Proximity to innovation centric ecosystem and tech foundations
- Network of business partners, large tech investors and customers
- Expert human resources
- Large investor capital

Netsia actively participates in...











Netsia Solutions

Broadband

SEBA

SDN Enabled Broadband Access

Netsia BB Suite

Live on Türk Telekom network
Testing phase with leading operators in Latin
America, Europe and Asia

Mobile

vRAN

Software Defined and Sliceable Virtualised RAN

Radio Intelligent Controller

In partnership with Juniper Networks



	2020 Actuals	2021 Previous Guidance	2021 Revised Guidance
Revenue (exc. IFRIC 12)1	TL 26.5 bn	Around 17% growth	Around 18% growth
EBITDA	TL 13.2 bn	Around TL 15.8 bn	Around TL 16.2 bn
CAPEX	TL 6.7 bn	Around TL 8.5 bn	Around TL 8.7 bn





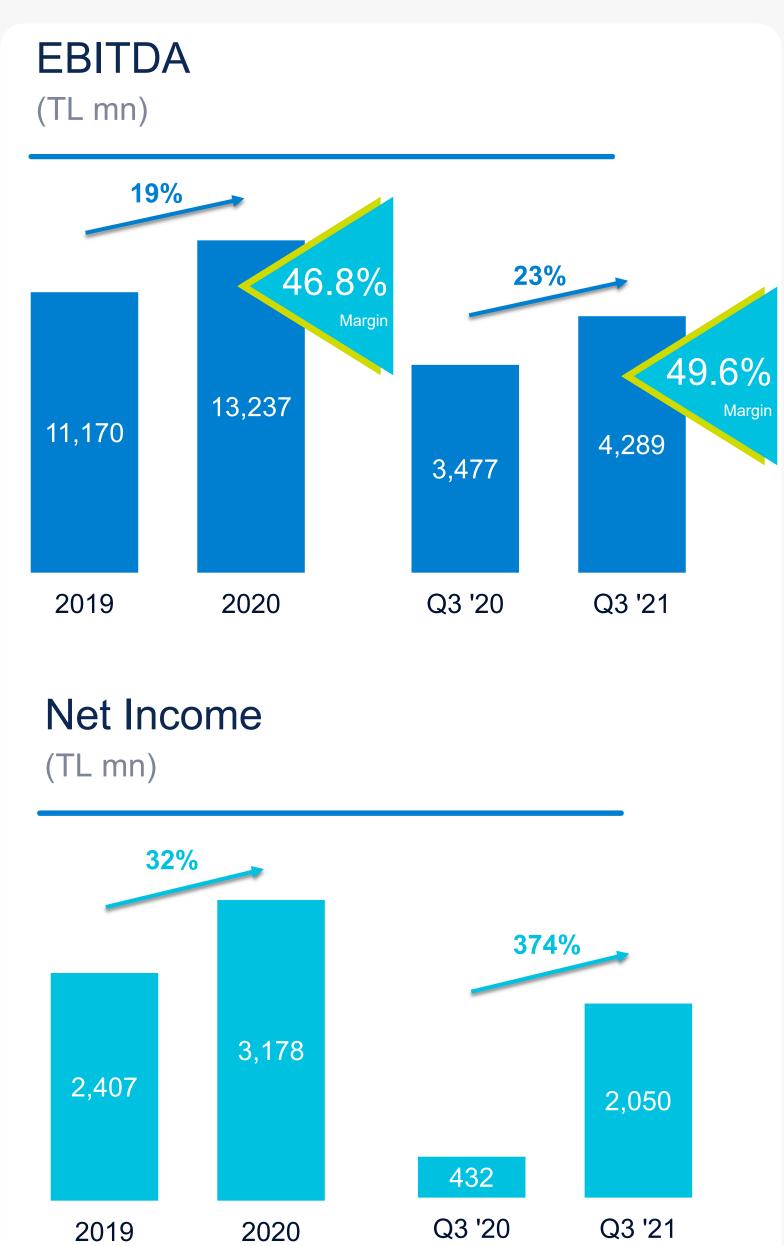
Financial Highlights

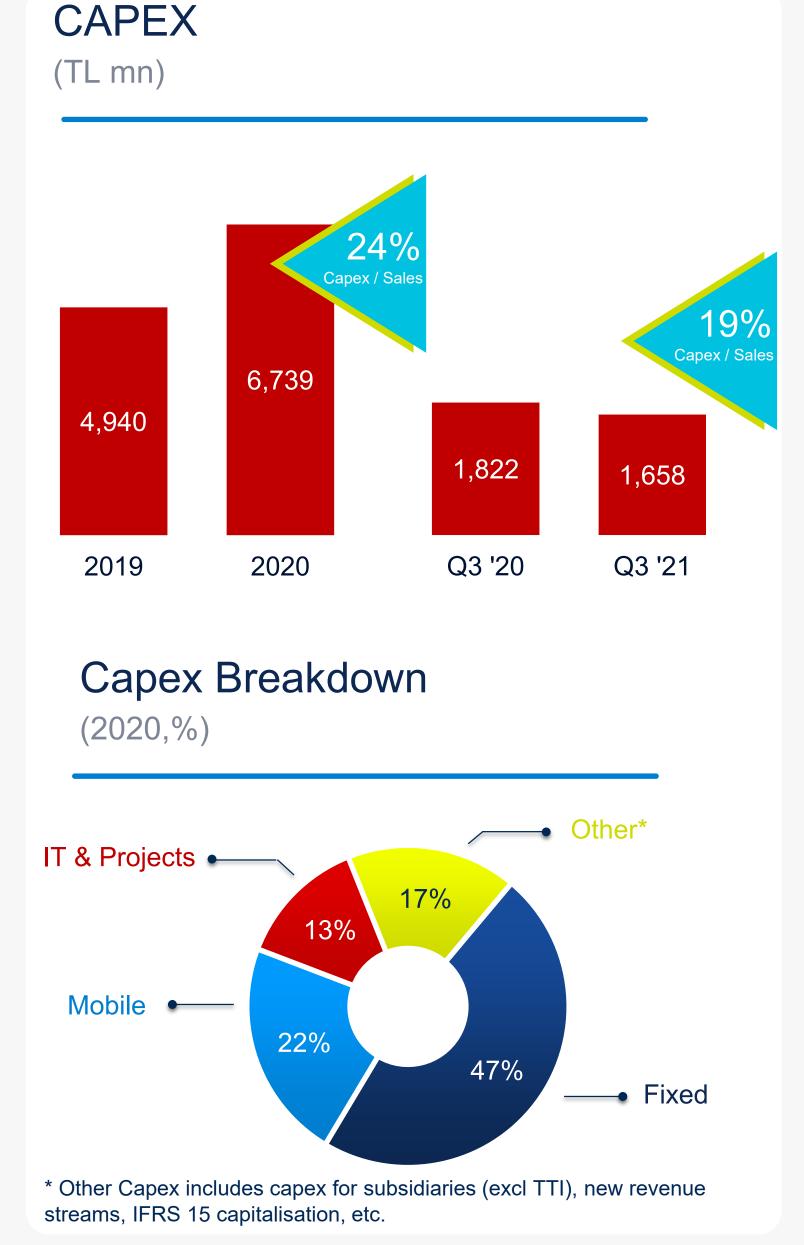




Q3 '20

Q3 '21







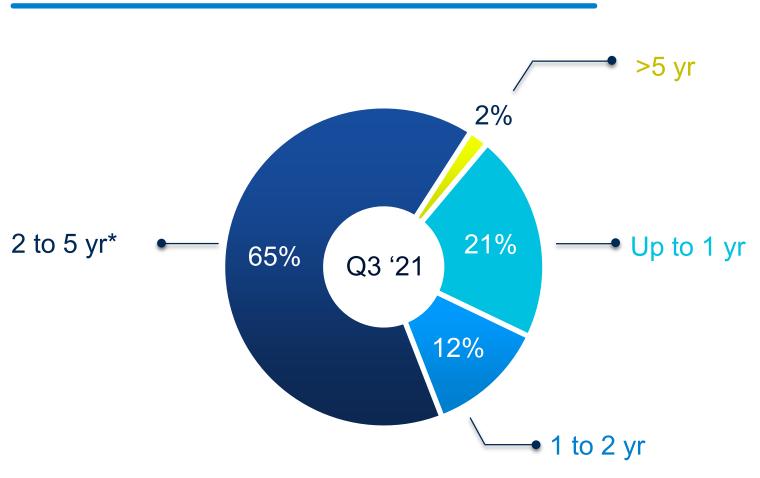
2019

2020

Net Debt (TL bn) Net Debt/EBITDA 1.86 1.76 1.55 1.41 1.38 1.31 1.35 1.15 1.15 1.08 0.96 17.1 17.4 16.5 15.9 16.0 16.0 17.1 15.4 16.2 16.1 15.1 Q1 '19 Q2 '19 Q3 '19 Q4' 19 Q1 '20 Q2 '20 Q3 '20 Q4 '20 Q1 '21 Q2 '21 Q3 '21

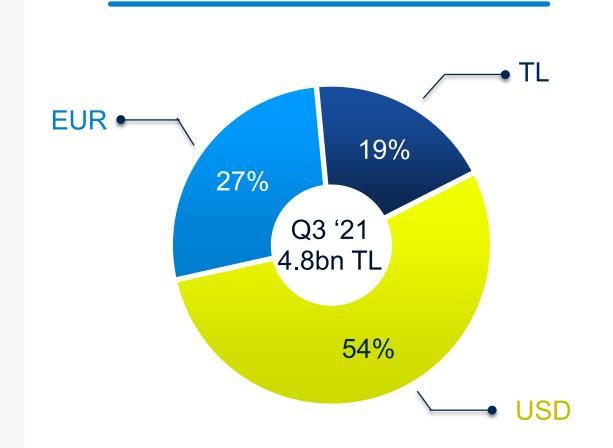
Note: Net Debt calculation includes market valuation (MTM) of Foreign Currency TL money swap transactions. Net Debt/EBITDA calculation does not include extraordinary provisions in EBITDA calculation.

Maturity Profile

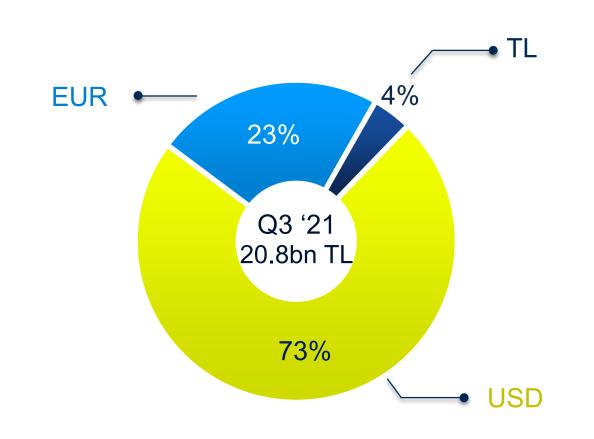


All loans are senior unsecured

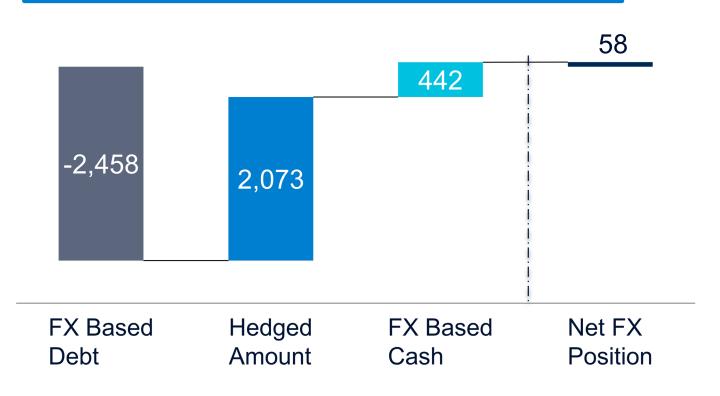




Gross Debt – Currency Breakdown



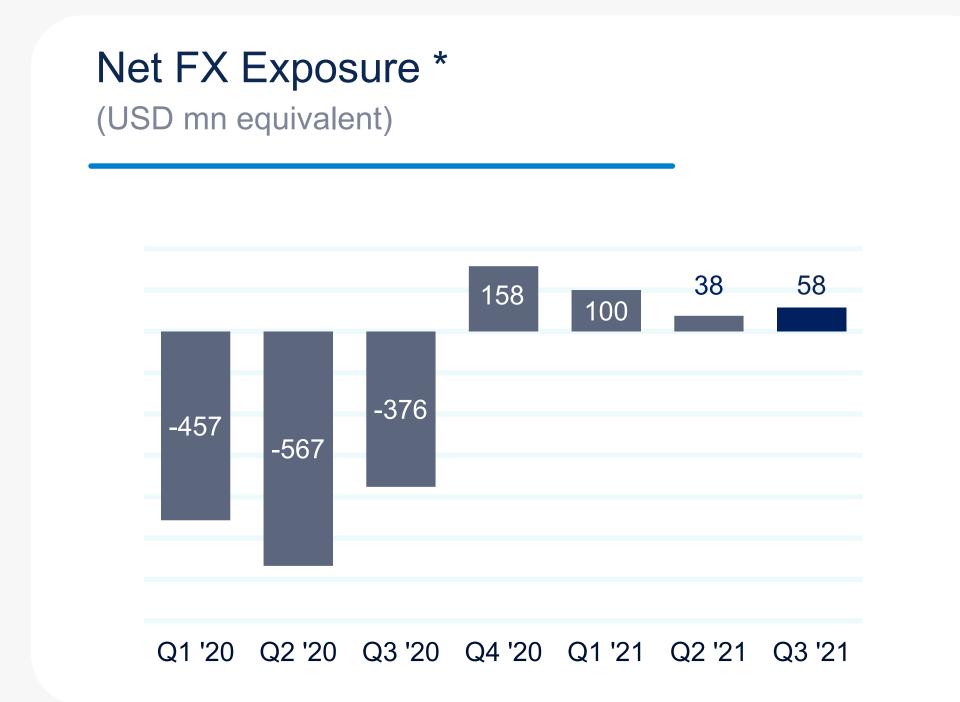
Hedge – Composition of FX Position



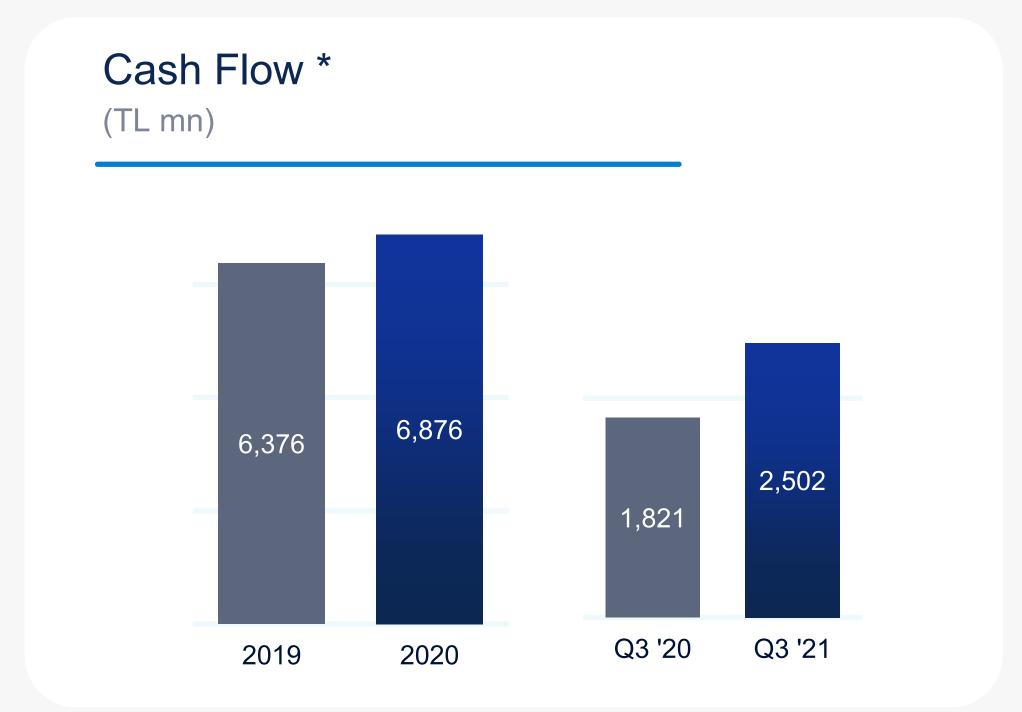
*FX Debt calculation includes FX financial debt (including FX lease obligations) and FX net trade payables. Hedged amount includes hedging of FX financial debt, hedging of FX net trade payables and net investment hedge.



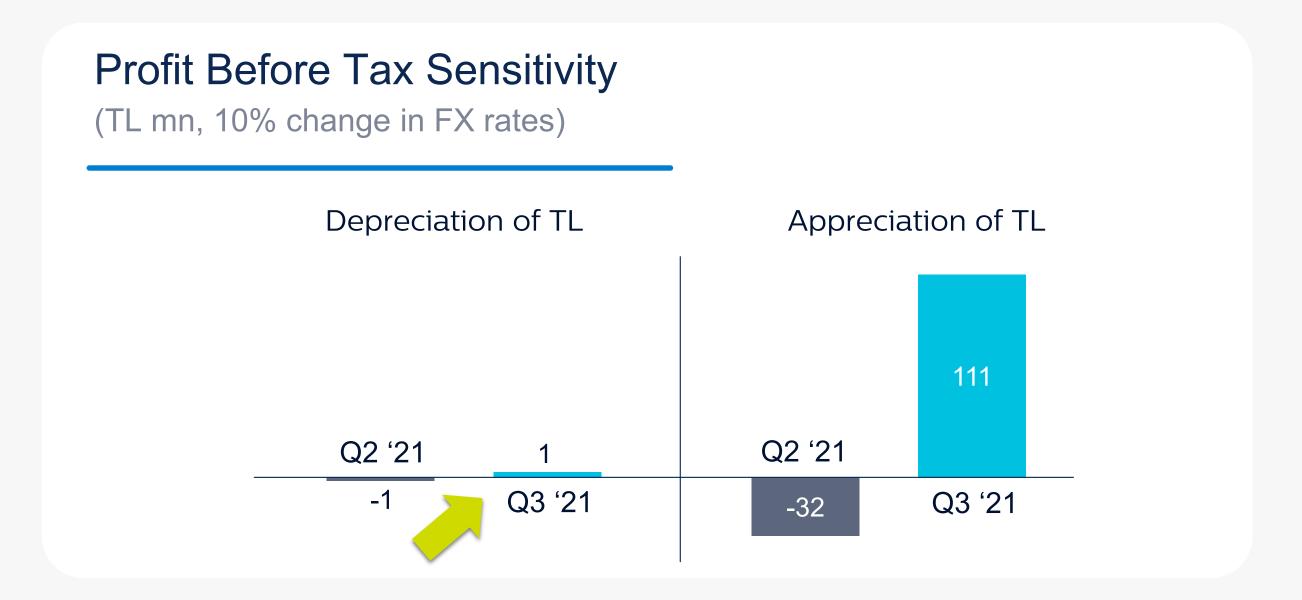
^{*} including 2024 & 2025 maturity bonds (USD 500 mn each)



*Net FX exposure is calculated as Total FX based Debt, less total Hedged Amount, less Total FX based Cash.



*Unlevered cash flow is defined as net cash provided by operating and investing activities from operations.







Appendix



(TL mn)	Q3 '20	Q2'21	Q3 '21	QoQ Change	YoY Change
Revenues	7,366	8,181	8,640	5.6%	17.3%
EBITDA	3,477	4,022	4,289	6.6%	23.4%
Margin	47.2%	49.2%	49.6%		
Operating Profit	2,134	2,502	2,737	9.4%	28.2%
Margin	29.0%	30.6%	31.7%		
Financial Inc. / (Exp.)	(1,579)	(893)	(862)	(3.4)%	(45.4)%
FX & Hedging Gain / (Loss)	(1,007)	(408)	(367)	(10.1)%	(63.5)%
Interest Inc./(Exp.)	(500)	(455)	(457)	0.5%	(8.7)%
Other Financial Inc./(Exp.)	(72)	(30)	(38)	27.2%	(46.8)%
Tax Inc./(Exp.)	(123)	(337)	176	n.m.	n.m.
Net Income	432	1,272	2,050	61.1%	374.2%
Margin	5.9%	15.6%	23.7%		



(TL mn)	30.09.2020	30.06.2021	30.09.2021
Total Assets	44,755	46,005	48,340
Cash and Cash Equivalents	5,483	4,129	4,829
Tangible Assets ¹	15,249	16,191	16,915
Intangible Assets	11,451	12,425	12,561
Right of Use Assets	1,424	1,575	1,562
Other Assets ²	11,149	11,686	12,473
Total Equities and Liabilities	44,755	46,005	48,340
Share Capital	3,260	3,260	3,260
Reserves, Retained Earnings and Other Equity Items	7,463	9,222	12,007
Interest Bearing Liabilities ³	24,350	22,251	22,113
Bank Borrowings and Bonds	23,074	20,864	20,765
Lease Liabilities	1,277	1,387	1,348
Other Liabilities ⁴	9,682	11,272	10,959



⁽¹⁾ Tangible assets include property, building or plant and equipment and investment property(2) Major items within other assets are trade receivables, due from related parties, inventories, deferred tax asset, tax assets and other current assets.

⁽³⁾ Includes short-term and long-term borrowings and lease obligations
(4) Major items within other liabilities are deferred tax liability, trade payables, provisions, income tax payable, due to related parties, other current liabilities and provisions for employee termination benefits

Türk Telekom Investor Relations









investorrelations@turktelekom.com.tr



twitter.com/ttkomir



+90 212 309 96 30